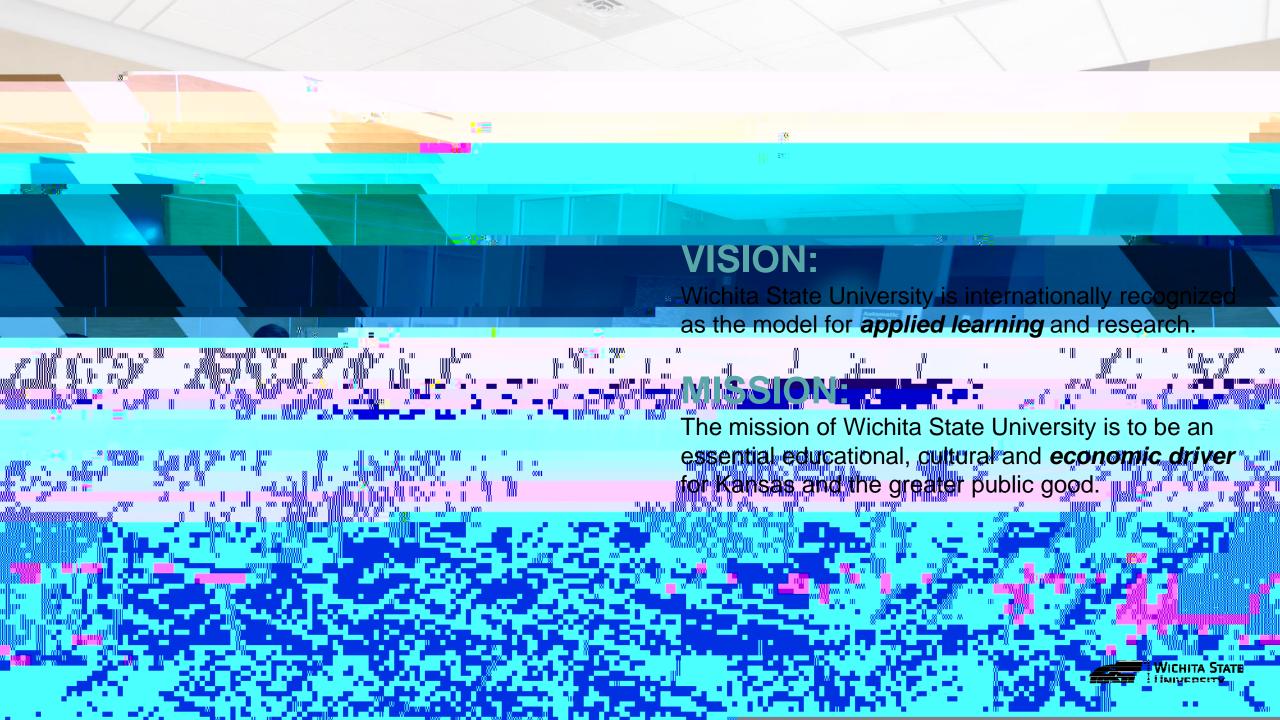
Wichita State University HOUSE HIGHER ED COMMITTEE


February 12, 2019






Higher Education Outlook

2019 outlook remains negative with continued low net tuition revenue growth





Financially
Nationally, expenses are outpacing revenue for many universities 48% run deficits 10% have surpluses more than 5%





5-Year % Change in State Support, Fiscal 2013-18

Seven large states (CA, TX, NY, FL, NC, GA, and IL) accounted for half of FY 2018 state support for higher education. Their total increase for FY 2018 was 2.4%, compared to 0.9% for remaining states.

Regional Challenges

Population in Kansas is relatively flat Growth in low paying jobs is outpacing high paying jobs

people Increases pressure on out of state enrollment

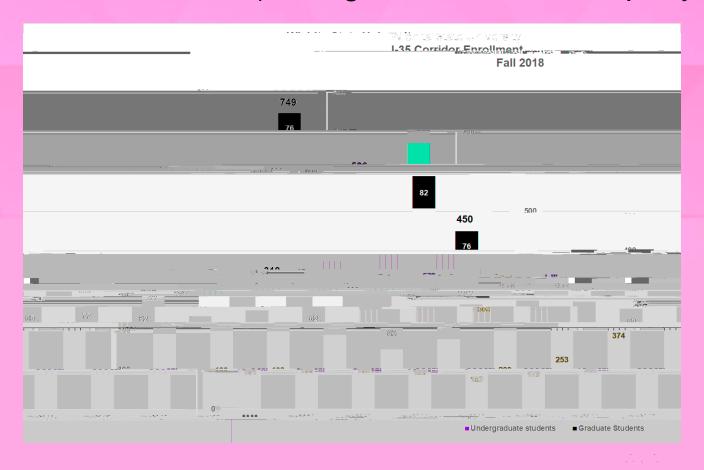


HOW IS WICHITA STATE RESPONDING?



I-35 Corridor Strategy

Enrollment has increased along the I-35 corridor by close to 200% since 2014 (average increase of 30% per year):






Industry, BREG and Greater Wichita Partnership Needs -

Additive Manufacturing and Design Data Science and Analytics Materials Science



Research Trends and WSU





Spirit Partnership





2018: Added 1,000

employees

2019: Expects to add 1,400

Resulting in highest employee count since



Current Partnerships on Innovation Campus

















Just Awardedi Largest Federal Grant in WSU History







Development of Aging Aircraft Sustainment Program

\$15.95 M



STATE INVESTMENT IS CRITICAL

Respectfully request \$50 million for FY20 to help provide